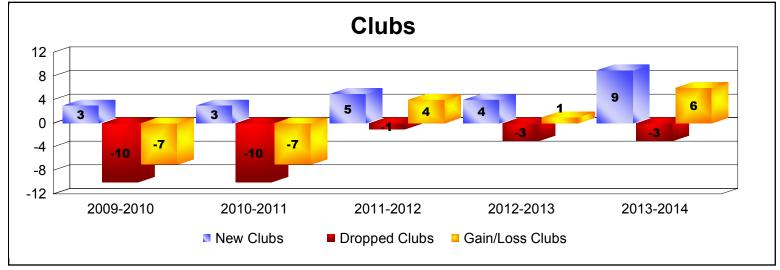
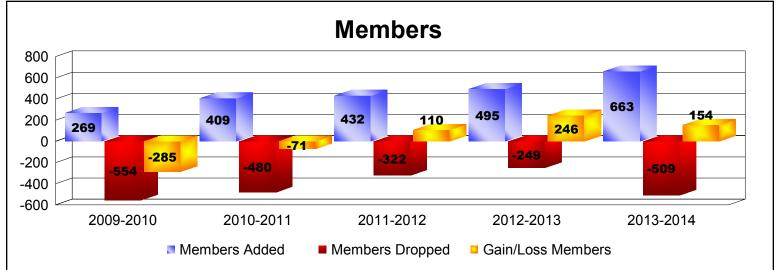
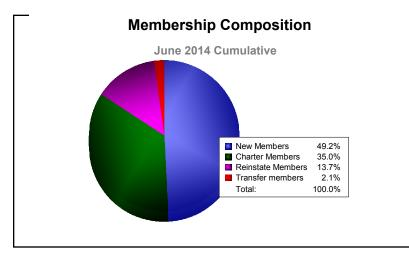
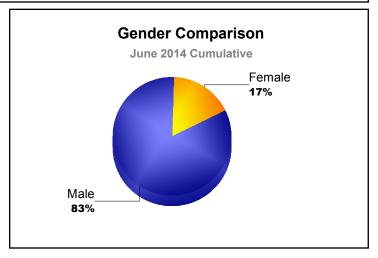
District 306 C1 As of June 2014 Cumulative

Year	New Clubs	Dropped Clubs	Gain/ Loss Clubs	New Members	Charter Members	Reinstate Members	Transfer Members	Total Member Added	Total Members Dropped	Gain/ Loss Members
2009-2010	3	-10	-7	156	68	43	2	269	-554	-285
2010-2011	3	-10	-7	184	79	140	6	409	-480	-71
2011-2012	5	-1	4	220	116	84	12	432	-322	110
2012-2013	4	-3	1	279	121	86	9	495	-249	246
2013-2014	9	-3	6	326	232	91	14	663	-509	154
Average	5	-5	-1	233	123	89	9	454	-423	31









MBR0065 Page 1 of 1 9/2/2014 12:31:01PM